











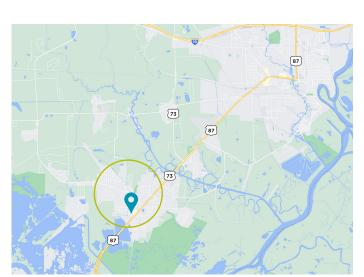


Households

2022 Average Household Size

Household Income

2022 Median Age



EMPLOYMENT



2022 Total Daytime Population



373.2 2022 Daytime Population Density

(Pop/sq mi)

41%

2022 Daytime Population: Workers



351 2022 Total (SIC01-99)

Businesses



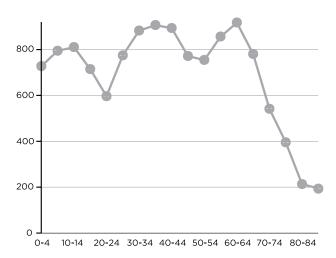
2022 Daytime Population: Residents



3,329 2022 Total

(SIC01-99) Employees

POPULATION BY AGE GROUP



EDUCATIONAL ATTAINMENT

28% High School

Diploma

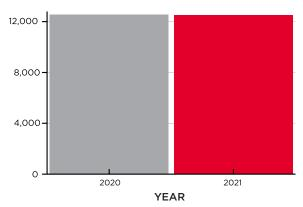
6% GED/Alternative Credential

24%

Some College/ No Degree

4%

POPULATION TIME SERIES 2010-2021









Growth Rate

14% Associate's

Degree

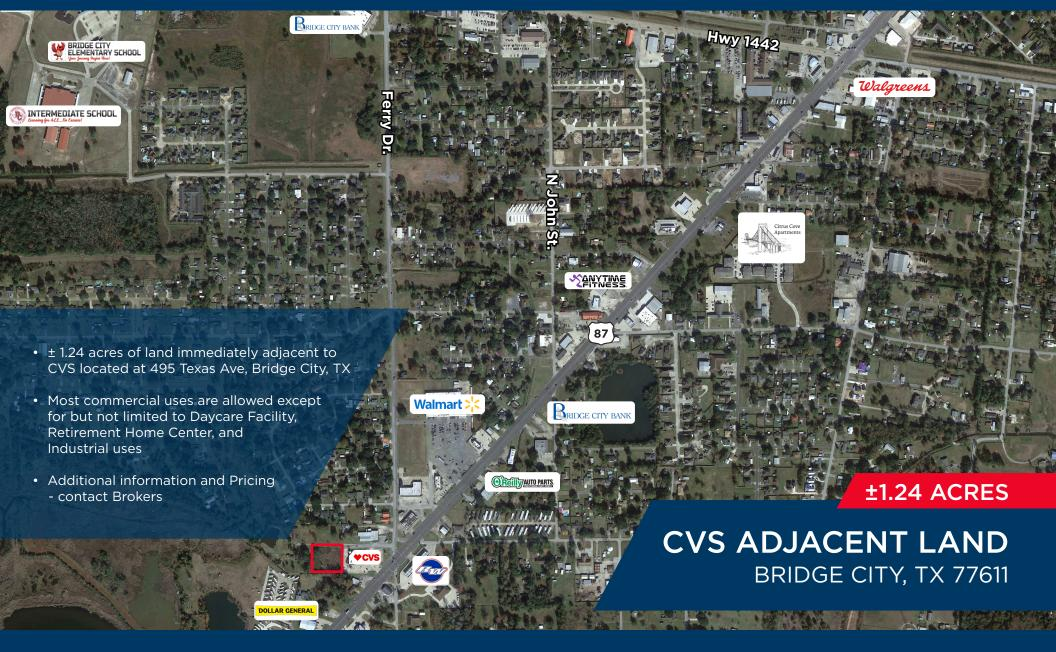
18% Bachelor's

Degree

Graduate/ Professional Degree

KRISTEN MCDADE Managing Director +1 713 331 1796 kristen.mcdade@cushwake.com MATTHEW DAVIS Senior Director +1 713 331 1798 matthew.davis@cushwake.com **GRANT GIBSON** Associate +1 713 260 0219 grant.gibson@cushwake.com





For more information, please contact:

KRISTEN MCDADE

Managing Director +1 713 331 1796 kristen.mcdade@cushwake.com

MATTHEW DAVIS

Senior Director +1 713 331 1798 matthew.davis@cushwake.com

GRANT GIBSON

Associate +1 713 260 0219 grant.gibson@cushwake.com



@2023 Cushman & Wakefield. All rights reserved. The information contained in this communication is strictly confidential. This information has been obtained from sources believed to be reliable but has not been verified. NO WARRANTY OR REPRESENTATION, EXPRESS OR IMPLIED, IS MADE AS TO THE CONDITION OF THE PROPERTY (OR PROPERTIES) REFERENCED HEREIN OR AS TO THE ACCURACY OR COMPLETENESS OF THE INFORMATION CONTAINED HEREIN, AND SAME IS SUBMITTED SUBJECT TO ERRORS, OMISSIONS, CHANGE OF PRICE, RENTAL OR OTHER CONDITIONS, WITHDRAWAL WITHOUT NOTICE, AND TO ANY SPECIAL LISTING CONDITIONS IMPOSED BY THE PROPERTY OWNER(S). ANY PROJECTIONS, OPINIONS OR ESTIMATES ARE SUBJECT TO UNCERTAINTY AND DO NOT SIGNIFY CURRENT OR FUTURE PROPERTY PERFORMANCE.