RETAIL SPACE FOR SUBLEASE






DETAILS

14,333 RENTABLE SF \$20.00/SF NNN SUBLEASE THROUGH 1/31/36

SPACE HIGHLIGHTS


- Attractive retail space available for sublease
- Located on the corner of Lincoln Way & Welch Ave
- CAM 2023: \$8.92







FLOOR PLAN



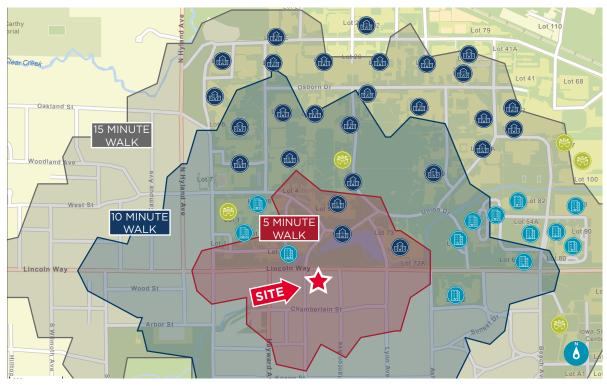
LOCATION

AMES, IA





LOCATION IOWA STATE UNIVERSITY



With 30,177 students enrolled for the 2023-24 school year and approximately 2,000 faculty members, lowa State University offers ample opportunities for a thriving business in this location.



LOCATED WITHIN MINUTES OF THE ISU CAMPUS MAP LEGEND:



Stadium/Arena/Sports Facility

Residential Hall

Demographics	1 Mile	3 Mile	5 Mile
Population	20,126	66,024	71,750
Median HH Income	\$32,200	\$55,538	\$57,089









CONTACT

JORDAN BOUSLOG

Senior Associate +1 515 402 9131 jbouslog@iowaca.com

BRANDON FITZ

Senior Associate +1 319 400 0202 bfitz@iowaca.com

MARK E. TIMMINS, J.D.

Senior Associate +1 515 988 2765 mtimmins@iowaca.com

Independently Owned and Operated / A Member of the Cushman & Wakefield Alliance
©2024 Cushman & Wakefield. All rights reserved. The information contained in this communication is
strictly confidential. This information has been obtained from sources believed to be reliable but has not been
verified. No warranty or representation, express or implied, is made as to the condition of the property (or
properties) referenced herein or as to the accuracy or completeness of the information contained herein, and same
is submitted subject to errors, omissions, change of price, rental or other conditions, withdrawal without notice,
and to any special listing conditions imposed by the property owner(s). Any projections, opinions or estimates are
subject to uncertainty and do not signify current or future property performance.